Dynapar



Series 54Z & 54ZT Pickups

- Low Cost Pickup
- · Compact Design
- Simple Installation
- Wide Operating Range



APPLICATION/INDUSTRY

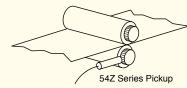
The Series 54 sensors operate over a wide range of air gaps, making them suitable for parts counting and speed sensing applications

- Parts counting
- Speed sensing
- Sensor for PLC's and indicators

DESCRIPTION

The Series 54 pickups offer new levels of economy, performance and convenience to sensing devices. The wide operating voltage makes them compatible with most counters, indicators or controllersThe Series 54 does not require a minimum target speed, and can operate from zero up to 20,000 targets per second. Commonly used targets include gear teeth, slotted discs, shafts with keyways, etc. made of carbon steel, iron, or magnetic stainless steel. This low cost sensor offers reliable operation in wet, dirty and high temperature environments.

TYPICAL APPLICATION



Application Guidelines: For ease of installation and optimum performance, a keyway is provided so that the sensor may be visually aligned with the target direction of travel.

TargetRequirements:

Gap: 0.005 to 0.030 inch Length: 0.081 inch min. Separation: 0.081 inch min. Width: 0.375 inch min. Height: 0.081 inch min. Speed: 0 to 20,000 targets/sec. max. Pitch: 20 max

SPECIFICATIONS

STANDARD OPERATING CHARACTERISTICS

Power Requirements: 5 to 18 VDC, 10 mA plus load

. Weight: 2 oz.

Operating Temperature:-40 to +105 °C

(-40 to +220 °F.)

Cable: 105 °C, PVC insulation, 10 foot length

Material: Stainless 303 Steel

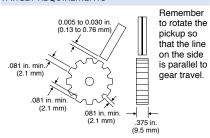
ELECTRICAL OUTPUT RATINGS

Outputs	Voltage Range			Operating Speed
Current Sink (open collecto w/2.2 kΩ pull-ups)	5 to 18 VDC	17	0.9 mA @Vcc-2V output	20 kHz max.

ELECTRICAL CONNECTIONS

Function	Series 54Z Wire Color Code		
5 to 18 VDC	RED		
Signal	WHT		
Common	BLK		

TARGET REQUIREMENTS



Recommended Dynapar brand Gears

Gear	Dia.	Bore	Pitch	PPR	54Z/54ZT
1600207008	3-1/10	" 3/8	" 20)	60 X
16002070083	3-7/8'	1/2	" 16	5	60 X
16002070216	5 5-1/2'	1-1/	8" 1 [.]		60 X
16002070217	7 5-1/2'	1-3/	8" 1 [.]		60 X
16002070218	3 5-1/2'	1-5/	8" 1 [.]		60 X
16002600314	¥ 5-1/2'	1-7/	8" 1 [.]		60 X
1600260031	5-1/2'	2"	11		50 X
16002600316	5 5-1/2'	2-1/	8" 1 [.]		60 X
16002600317	7 5-1/2'	2-1/	4" 1 [.]		60 X
16002600318	3 5-1/2'	2-3/	8" 1 [.]		60 X
16002600319	5-1/2'	2-1/	2" 1 [.]		60 X
16002600320	5-1/2'	2-7/	8" 1 [.]		60 X
Key or Keyway				1	Х

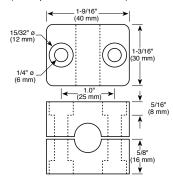
APPROXIMATE DIMENSIONS

Model 54Z 1-1/4" 32mm 10' min. 3 meters .50"ø 13mm

Model 54ZT 10' min. 3 meters 1/2-32UN-2A Thread

MOUNTING CLAMP

(not required for model 54ZT)



Ordering Information

Output Waveform	Description	Model No.			
Unidirectional	Pickup	54Z			
A	Threaded Pickup	54ZT			
	Clamp for 54Z	605213			