



Series Al25[™]

Absolute Encoder
With Interbus Interface

ACURO with Interbus Interface

DESCRIPTION

The Dynapar brand ACURO Absolute Encoder offers a modern full-feature design equipped with Interbus interface.

The Acuro AI25 optical absolute industrial encoder is available in a single-turn or multi-turn version. The multi-turn design is based on a reliable high-speed gear with optical scanning and the latest generation of OptoASIC technology.

The mechanical concept is based on a double ball bearing design, which is available as a solid-shaft or hollow-shaft version in common shaft diameters.

APPLICATIONS:

Ideal for applications requiring digital feedback to be sent over an industrial bus network

- Elevators
- Machine Tool
- Assembly
- Positioning

INDUSTRIES

Manufacturing, Assembly, Material Handling and any other where precise, repeatable bidirectional position measurment is required.

FEATURES/BENEFITS

- · Compact design to save valuable space
- Up to 12 Bit single-turn resolution
- 4096 revolutions of multi-turn resolution
- Short installation depth
- Safety through self-diagnostics
- Solid shaft and hollow shaft versions
- -40°C to +85°C Operating temperature
- Low power consumption
- Fast delivery of any model variant
- Additional field-bus and point-to-point interfaces available



Spec Tech Industrial 203 Vest Ave. Valley Park, MO 63088 Phone: 888 SPECTECH E-mail: sales@spectechind.com www.spectechind.com



ACURO with Interbus Interface

Series Al25

Absolute Encoder With Interbus Interface

SPECIFICATIONS*

STANDARD OPERATING CHARACTERISTICS

Single-turn Resolution: 10, 12 Bit Multi-turn Resolution: 12 bit (only available

with 12 bit ST resolution) Linearity: +/- 1/2 LSB

Absolute Accuracy: ± 0.01° mechanical (36 arcsec.)

Repeatability: ± 0.002° mechanical (7.2 arc-

Code format: 32 Bit Binary

ENVIRONMENTAL

Operating Temperature: -40 to 85° C Storage Temperature: -40 to 100° C Enclosure Rating: IP64 or IP67 **Shock**: 1,000 m/s² (6 ms)

Vibration: 100 m/s2 (10 to 2,000 Hz)

ELECTRICAL

Connection: Bus Cover with spring terminal

clamps; cable with connector Supply voltage: 10-30 VDC

Intrinsic current consumption: 220 mA (ST),

250 mA (MT)

Baud Rate: 500 kBaud according to ENCOM Interface: Interbus, ENCOM Profile K3 (parameterizable)

Programmable: Direction, scaling factor,

preset, offset

MECHANICAL

All Types

Maximum shaft speed: 10,000 RPM (continuous), 12,000 RPM (peak)

Starting torque: < 1.4 in-oz

Bearing life:

1 x 10¹⁰ revolutions at 35% full rated shaft load 1 x 10⁹ revolutions at 75% full rated shaft load 1 x 108 revolutions at 100% full rated shaft load Weight (approx.): 350 g ST, 400 g MT

Shafted Types

Flange configurations: Square, Clamp, Servo Shaft diameter: 6 mm (Servo Mount), 10 mm (Clamping Mount), 3/8" (Square Flange Mount)

Maximum shaft load:

6 mm shaft: 13 lb axial, 24 lb radial 10 mm shaft: 24 lb axial, 35 lb radial 3/8" Shaft: 24 lb axial, 35 lb radial

Hubshaft Types

Flange configuration: Hubshaft with flexible

Accepted Mating Shaft Diameter (min./max.): 6mm (5.984/5.996);10mm (9.980/9.995); 12 mm (11.976/11.994); 3/8" (.3742/.3748); 1/2" (.4991/.4997)

Allowable Mating Shaft Movement (hubshaft only): +/- 1.5 mm axial, +/- 0.2 mm radial

Dynapar $^{\mathbb{I}}$ brand ACURO $^{\mathbb{I}}$ and Al25 $^{\mathbb{I}}$ are trademarks of Danaher Industrial Controls Group. All rights reserved. $^{\odot}$ 2005 DICG Corp.

Dynapar Brand AI25 IB Data Sheet (8/05)

Code 1: Model	Code 2: Bits	Code 3 :Mounting	Code 4: Shaft Size	Code 5: Protocol	Code 6: Electrical	Code 7: Connector
AI25						
AI25 Size25 Acuro Absolute Encoder	Single-Turn 0010 10 Bit 0012 12 Bit Multi-Turn 1212 12 Bit Multi- Turn, 12 Bit Single-Turn	Available when Code 4 is 0 or A O Servo* Available when Code 4 is 2 or C Clamping* Available when Code 4 is 1 or B Square flange** Available when Code 4 is 3, 4, 5 or 6 Hubshaft w/tether† * 58mm Dia. ** 2.5" Square f 63mm BC	w/o shaft seal (IP64) 0 6 mm 1 3/8" 2 10 mm 3 3/8" Hub Shaft 4 12 mm Hubshaft 5 1/2" Hubshaft 6 10 mm Hub Shaft w/ shaft seal (IP67) A 6 mm B 3/8" C 10 mm	5 Interbus K3	2 10-30 VDC	Bus Cover 3 Strain Relief Exits. Internal T-coupler included Bus Cover 2 Strain Relief Exits and 1 M12, 5-Pole Connector (for Tico display). Internal T-coupler included Double Conin. Internal T-coupler included



^{*} Specifications are for base models with standard features only unless otherwise noted. Specifications subject to change without notice in accordance with our DBS policy of continuous improvement. All product and brand names are trademarks of their respective owners. All rights reserved.

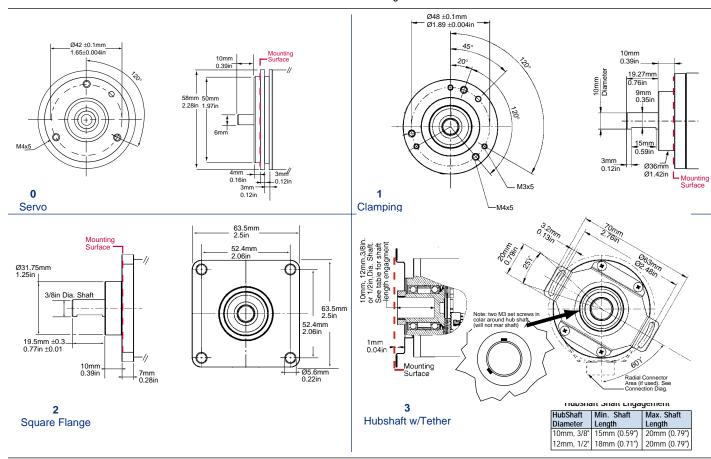


ACURO with Interbus Interface

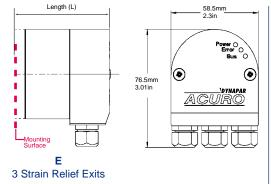
Series Al25

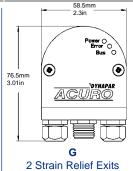
Absolute Encoder With Interbus Interface







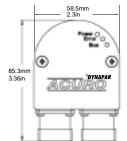




Mounting Surface

н

Double Conin



2 Strain Relief Exits 1 M12, 5-pole Connector*

*M12, 5-pole Connector used to interface Hengstler Tico 731 LCD display

Length (L) Mounting Surface to Rear For connector types E, and H

Single-Turn	Multi-Turn
63.3/2.49	72.3/2.85
62.3/2.45	71.3/2.81
64.8/2.55	73.8/2.91
72.2/2.84	81.2/3.2
	63.3/2.49 62.3/2.45 64.8/2.55

Headquarters: 1675 Delany Road • Gurnee, IL 60031-1282 • USA

Phone: +1 847.662.2666 • Fax: +1 847.662.6633

Satellite Locations

North America: North Carolina, South Carolina, Connecticut, Massachusetts, New York, Canada, British Virgin Islands • Europe: United Kingdom, Italy, France, Germany, Spain, Slovakia • Latin America: Brazil • Asia: China, Japan, Korea, Singapore

Customer Service:

Tel.: +1.800.873.8731 Fax: +1.847.662.4150 dynapar.custserv@dancon.com

Technical Support

Tel.: +1.800.234.8731 Fax: +1.847.782.5277

dynapar.techsupport@dancon.com



Worldwide Brands:

Dynapar™

Eagle Signal™

Harowe™

Hengstler™

NorthStar™

Veeder-Root™

A division of Danaher, a Fortune 500 company with offices in 30 countries around the world.

More Available. With factories around the world, global sales and applications support, and an expansive network of distributors, we stay close to our customers - shortening lead times and fostering responsiveness. Three-day lead time is standard, with same-day shipments available on many of our products.

More Selection. We have a broad selection of controllers to meet application requirements in a variety of industries. User-configurable, accurate and flexible, with low, mid, or high level performance ranges, our controller products meet your system and budgetary requirements.

More Reliable. Our experience with more than 25,000 customers has taught us to design controllers that are reliable and durable, with quality standards that meet six sigma requirements.

For additional information or a full-line catalog, contact DICG Customer Service or visit our web site.

* Specifications are for base models with standard features only unless otherwise noted. Specifications subject to change without notice in accordance with our DBS policy of continuous improvement. All product and brand names are trademarks of their respective owners. All rights reserved.

Dynapar™ brand, ACURO™ and AI25™ are trademarks of Danaher Industrial Controls Group. All rights reserved.

© 2005 DICG Corp.

Dynapar Brand Al25 IB Data Sheet (8/05)

Headquarters: 1675 Delany Road • Gurnee, IL 60031-1282 • USA Phone: +1 847.662.2666 • Fax: +1 847.662.6633

Satellite Locations:

North America: North Carolina, South Carolina, Connecticut, Massachusetts, New York, Canada, British Virgin Islands • Europe: United Kingdom, Italy, France, Germany, Spain, Slovakia • Latin America: Brazil • Asia: China, Japan, Korea, Singapore

Customer Service:

Tel.: +1.800.873.8731 Fax: +1.847.662.4150 dynapar.custserv@dancon.com **Technical Support**

Tel.: +1.800.234.8731 Fax: +1.847.782.5277

dynapar.tech support@dancon.com



www.feedbackdevices.com • www.danaherindustrialcontrols.com