Series F15 Commutating

- Replaces Size 15 Pancake Resolver
- Compact (1.45" Diameter)
- Resolution to 2048 PPR
- Accuracy to±2.5 arc-min
- Operating temperature to 120C does not limit motor performance
- Operating frequency to 300 kHz for fast servo loops



APPLICATION/INDUSTRY

The Dynapar brand Series F15 encoder provides high performance, cost effective feedback for stepper and servo motor applications. The F15 offers compact package dimensions and flying leads for a low-profile installation.

DESCRIPTION

A size 15 servo ring allows easy mounting and replacement of pancake resolvers with high tolerance to motor shaft movement and 360 degrees of adjustment to align the signal outputs to the shaft position.

A superior optical configuration allows for generous internal component clearance eliminating potential damage at high ambient operating temperatures. High temperature rated grease is standard for extended bearing life.

The use of optically-generated signals for Brushless DC (BLDC) servo control provides higher accuracy and reliability by eliminating the hysteresis found in competitive units with hall-effect sensors, ensuring maximum performance and reliability of the servo system. Compared to most resolvers with accuracy of +/-10 arc-min, the F15 enables superior shaft positioning with accuracy to ±2.5 arc-min.

FEATURES AND BENEFITS

- The F15 design operates up to 120C. The High temperature materials, innovative sensor technology, and low current requirements stabilize the output signals over a wide range of ambient temperature and output frequencies.
- The F15 mounting configuration allows for direct pancake resolver replacement featuring a jamb nut and tethered servo

SPECIFICATIONS

STANDARD OPERATING CHARACTERISTICS

Code: Incremental with commutation option, Optical

Resolution: 1024 or 2048 PPR incremental with 6 or 8 pole commutation channels Accuracy: Incremental: ±2.5 arc-mins. max. edge to any edge; Commutation arc-mins.

Phasing for CCW rotation of motor shaft B leads A by 90° and U leads V leads W by 120°

Minimum edge separationA to B is 45°. Index to U channel:+/- 1 °mech. index pulse center to U channel edge. Index Pulse Width: 90° gated A and B low

ELECTRICAL

Input Power Requirements:5±10% VDC at 100 mA max (incremental and commutation), excluding output load Output Signals:

Incremental: 26LS31 Differential Line Driver, sink / source 40 mA max.
CommutationOpen Collector w/2.0 \(\text{D} \) pull-

ups, 8 mA sink max.; or 26LS31 Differential Line Driver, sink / source 40 mA max. Frequency Response: 300 kHz, max.

Termination: Flying leads, stranded 26 AWG, twisted pair, PVC insulation, 6.5 length±0.5'



MECHANICAL

Weight: 1.6 oz. (45 gm) typ. Dimensions: Outside Diameter: 1.45" (36.8mm), max.; Height: 0.87" (22.1mm), max. Material: Housing: cast-aluminum; Servo Ring: glass reinforced engineering resin; Hub: Brass; Disk: 0.030" (0.76mm) thick glass Moment of Inertia:3.59X10⁻⁵ in-oz-sec.² (2.5 gm-cm²)

Bore Diameter: 0.375" (9.53mm) Bore Dia. Tolerance: +0.001"/-0.000" (+0.025 mm/-0.000 mm)

Mating Shaft Runout:0.002" (0.05 mm) max. (Includes shaft perpendicularity to mounting surface)

Mating Shaft Axial movement:±0.010" (±0.25 mm), max.

Mounting:1.450" (36.83mm) servo ring with integral flexure (size 15 pancake resolver equivalent)

Acceleration: 100,000 rad/sec.2 max. Velocity: 5,000 RPM continuous; 12,000 RPM peak

Bearing Life: [(3.6 X 10 9) / RPM] Hours; e.g. 605,000 hours @6,000 RPM

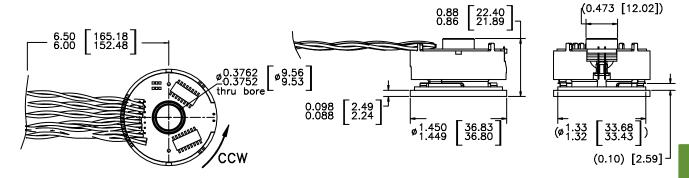
ENVIRONMENTAL

Operating Temperature 0° to +120°C Storage Temperature:0° to +120°C Shock: 50 Gs for 6 msec duration Vibration: 2.5 Gs at 5 to 2000 Hz Relative Humidity: 90% non-condensing



Dimensions

Series F15 Commutating

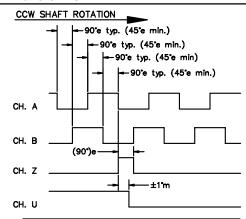


Connections

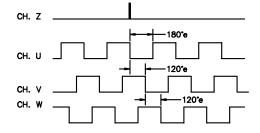
Function*	Cable Wire Color		
VCC	RED		
GND	BLACK		
Ā	BLUE/BLACK		
Α	BLUE		
В	GREEN/BLACK		
В	GREEN		
Z	VIOLET/BLACK		
Z	VIOLET		
U	BROWN/BLACK		
U	BROWN		
V	GRAY/BLACK		
V	GRAY		
W	WHITE/BLACK		
W	WHITE		

^{*} Function availability dependant on Model

Waveforms



Waveforms below show relationship between CH. Z, U, V & W (scale differs from above)



Ordering Information

To order, complete the model number with code numbers from the table below:

Co	de 1: Model	Code 2: PPR, Poles	Code 3: Mount	Code 4: Electrical	Code 5: Shaft/Bore	Code 6: Termination	
	F15		0		1	0	
Ordering Information							
F15	Size 15 Commutating Encoder	Incremental channels only 1024/0 2048/0 Incremental plus Commutation channels 1024/6 2048/6 Consult factory 1024/8 2048/8	0 Servo mount 1.450 Diameter x .095 thick	Available when Code 2 is XXXX/0 3 5V in, line driver out incremental only Available when Code 2 is XXXX/6 or 8 6 5V in, line driver out for incremental; 5V in, open collector out for commutation 9 5V in, line driver out for incremental; 5V in, line driver out for commutation	1 3/8 in. thru bore	0 6.5" ±0.5" Twisted Pair Flying Leads	