

## Series X25

- Heavy duty industrial enclosure with 1/2" diameter conduit entry
- Up to 5000 PPR with optional marker
- Approved for National Electrical Code (NEC) Class 1 & 2, Divisions 1 & 2, Groups C,D,E,F,G



File No. E116133, C Control No. 11X6





#### APPLICATION/INDUSTRY

These rugged, high-performance, incremental optical encoders are suitable for hazardous locationsfeature environmentally sealed, cast aluminum housings with 4-inch square flange mounting, and 1/2" conduit entry. A stainless steel shaft and a clear anodized housing provide corrosion resistance.

#### DESCRIPTION

Electrical outputs are electronically compatible with almost all drives and PLC's. Differential line driver outputs are available for long cable runs (hundreds of feet) and higher noise immunity.

Series X25 encoders are designed for use in environments stated in: UL Class I, Group C: atmospheres such as ethyl ether and ethylene; UL Class I Group D: atmospheres such as acetone, ammonia, benzene, butane, cyclopropane, ethanol, gasoline, hexane, methanol, methane, natural gas, naphtha, and propane; Class II, Groups E, F & G: combustible metal dusts, including aluminum, magnesium, and their commercial alloys, and atmospheres containing combustible carbonaceous dusts, including carbon black, charcoal, coal, or coke dusts, and combustible dusts including flour, grain, wood, plastic, and

Classifications of hazardous locations are subject to the approval of the authority having jurisdiction. Refer to Article 500 of the National Electrical Code (NEC).

#### FEATURES AND BENEFITS

Mechanical & Environmental Features

- Large stainless steel shaft (1/4" or 3/8") and shaft seal
- · Heavy-duty cast aluminum housing, and an O-ring seal
- Heavy-duty ABEC precision bearings standard
- Up to 5000 RPM slew speed

#### **Electrical Features**

- · Noise immune to ESD, RFI and electrical transients
- · High current outputs
- Over-Voltage protection
- Reverse Voltage protection
- **Output Short-Circuit Protection**

### **SPECIFICATIONS**

#### STANDARD OPERATING CHARACTERISTICS

Code: Incremental

Resolution: 1 to 5000 PPR (pulses/revolution) Accuracy: (Worst case any edge to any other edge) ≤1024 PPR (metal disk): ±7.5 arc-min. >1024 PPR (glass disk): ±2.5 arc-min. Format: Two channel quadrature (AB) with optional Index (Z) and complementary outputs Phase Sense: A leads B for CCW shaft rotation as viewed from the shaft end of the encoder Quadrature Phasing:90° ± 25° electrical Symmetry: 90° ± 25° electrical Index: 2540 PPR and below:  $180^{\circ} \pm 25^{\circ}$ electrical; Greater than 2540 PPR: 90 ± 25°

Waveforms: Squarewave with rise and fall times less than 1 microsecond into a load capacitance of 1000 pf

#### **ELECTRICAL**

Input Power:

4.5 min. to 26 VDC max. at 80 mA max., not including output loads Outputs:

7273 Open Collector: 30 VDC max., 40 mA sink

max 7272 Push-Pull and Differential Line Driver: 40

mA sink or source

Frequency Response: 100 kHz min. Electrical Protection: Overvoltage, reverse voltage and output short circuit protected Noise Immunity: Tested to EN50082-2 (Heavy Industrial) for Electro Static Discharge, Radio Frequency Interference, Electrical Fast Transients, Conducted and Magnetic Interference

#### **MECHANICAL**

Shaft Loading: 40 lbs. radial, 40 lbs. axial Shaft Speed: 5,000 RPM max. Shaft Runout: 0.001" max. TIR Starting Torque: (max at 25 °C) 2.0 oz.-in Moment of Inertia: 9.0 x 10<sup>-4</sup> oz-in-sec<sup>2</sup>

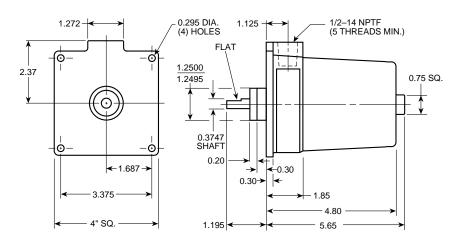
#### **ENVIRONMENTAL**

Operating Temperature 0 to +70°C; Storage Temperature:-40 to +90 °C Shock: 50 G's for 11 milliseconds duration Vibration: 5 to 2000 Hz at 2 G's Humidity: to 98% without condensation Weight: 4.5 lbs. (2.0 kg) Enclosure Rating: NEMA4X/IP56 (dust proof, washdown)

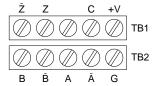


# Series X25

#### **Approximate Dimensions (in inches)**



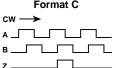
#### **Terminal Board Connections**

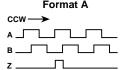


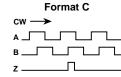
Screw terminals with pressure plates that accept #14 AWG to #22 AWG.

#### If Code 2 PPR > 2540 Format A Format C Format A

ccw→  $A \longrightarrow A$ 







#### **Ordering Information**

To order, complete the model number with code numbers from the table below:				
Code 1: Model	Code 2: Pulses/Rev	Code 3: Mechanical	Code 4: Output	Code 5: Electrical
X25				
X25 Explosion Proof, Shielded Bearings with Shaft Seal	0001         0600         2000           0005         0635         2048           0010         0720         2400           0012         0768         2500           0025         0800         2540           0050         0900         3000           0060         1000         3400           0086         1024         3600           0100         1200         3750           0120         1250         4000           0180         1270         4096           0200         1500         4800           0240         1600         5000           0250         1800         0254           0360         0360         0400           0500         0500         0512	0 3/8" Shaft 1 1/4" Shaft	<ul> <li>O Single Ended, no index, Format C</li> <li>1 Single Ended, with index, Format C</li> <li>2 Differential, no Index, Format C</li> <li>3 Differential, with index, Format C</li> <li>4 Single Ended, with index, Format A</li> <li>5 Differential, with index, Format A</li> </ul>	<ul> <li>5-26V in; 5-26V Open Collector with 2.2kΩ Pullup out</li> <li>5-26V in; 5-26V Open Collector out</li> <li>5-26V in; 5V Totem Pole out</li> <li>5-26V in; 5V Line Driver out</li> <li>5-26V in; 5-26V Line Driver out</li> </ul>