

Zero Speed Switch

ZVR/S

Specifications

Electrical

Supply Voltage: 24 to 240 VAC, ±10%, 2W

Sense Ranges:

DC Sensitivity: 35mV to 430mV

AC Sensitivity:

38mV @ ≤6Hz, Typ. 380mV @ ≥60Hz, Typ.

Hysteresis: 5% of set point, AC/DC typical

Signal Impedance: $100 \text{K}\Omega$ minimum

Time Delay:

1 sec.Fixed or 0.5-40 sec. Adjustable 60 Hz Rejection: 10 times DC Sensitivity at

most sensitive setting. Frequency: DC to 400 Hz Max. Continuous Sense Voltage:

Output Rating:

Resistive: 10 Amps@240VAC V-A Rating: 180VA Max. Rating Code: C300

Physical

Mounting: Din Rail or Surface,

#6 Screw

Termination: Plug-In Terminal Block

Packaging: Vertical Case

Weight: 8 Oz.

Ambient Temperatures

Operating: 0°C to 65°C Storage: -40°C to 85°C

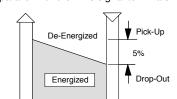


- 35mV to 430mV AC/DC
- 600V Overvoltage
- 10 Amp, SPDT
- Noise Filter
- Adj. Sensitivity
- Adj. Time Delay
- Normal or Reverse **Operation**
- Din or Surface Mount
- Plug-In Terminal Block

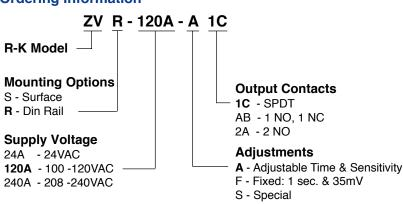


Operation

An AC supply voltage must be provided to the ZV continuously. While the ZV will drop-out and pick-up based on an adjustable millivolt set point, the signal circuit will accept up to 600VAC. With no voltage on the signal terminals, the internal relay is energized, transferring the output contacts. When the voltage exceeds the set point, the relay will deenergize. When used on Zero Speed applications, a loss of input voltage will cause the relay to remain de-energized as if the motor were still running. Reverse operation is available. For DC current sensing, select a 100mVolt shunt of the correct current rating and connect the shunt in series with the load and in parallel with the ZV's signal terminals.

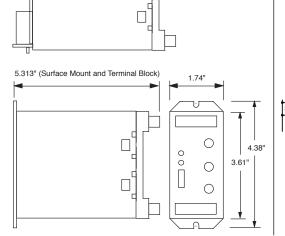


Ordering Information

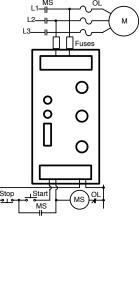


Dimensions

5.875" (DIN Surface and Terminal Block)



Connections



7/14/03