Operator Interface

Touchscreen Family

Smart design to fit your needs

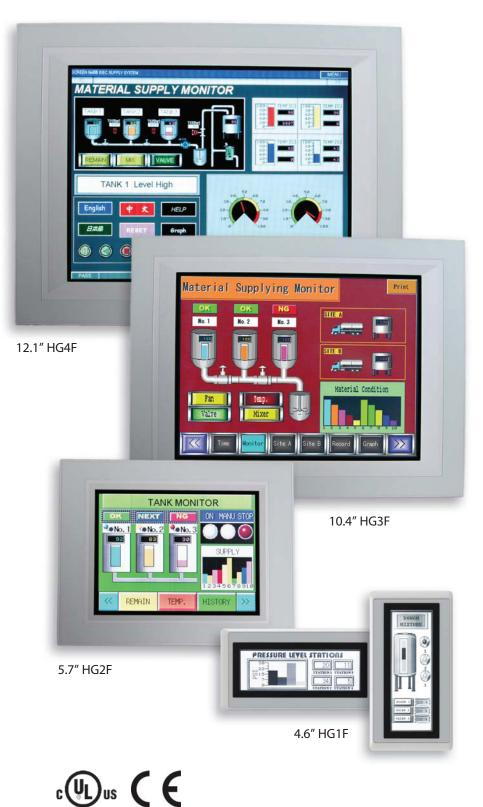
From the large 12.1" TFT LCD Screen, to the com 4.6" STN LCD, our screens support either monochrome or 256 colors with high pixel resolution 1 give you sharp images and excellent visibility. In keeping with IDEC's attention to detail, our slimbody design adapts to applications where space limited. With up to 8MB of memory and a 200Mł 32-bit RISC CPU, IDEC Touchscreens put control, power and speed at your fingertips.

Versatile, High functionality

IDEC Touchscreens can function as either a stance alone controller or communicate with IDEC PLCs and a wide array of major manufacturers' PLCs. Touchscreens interface with any of your equipm to provide graphical data presentations in vividinand to display bar graphs and meters to represe analog data. Illuminated pushbuttons can replace physical mechanical switches; pilot lamps can diplay on/off states and show almost any producti information you need to monitor.

Programming power made easy

IDEC's powerful WindO/I-NV2 software lets you cate colorful graphical interfaces for easier prodution supervision and control. A built-in library of 5000 bitmap images helps you easily display almevery manufacturing activity you want to contro Our programming software is intuitive and userfriendly. With re-sizeable pop-up screens, Windo compatible fonts, and multilingual text capabilit you enjoy the utmost flexibility in designing and programming.





Spec Tech Industrial 203 Vest Ave. Valley Park, MO 63088 Phone: 888 SPECTECH Email: sales@spectechind.com www.spectechind.com



Features

The OI Touchscreen Family is ideally matched to today's sophisticated technology. Using a wide range of graphical options, you can represent specific equipment, make production information immediately apparent and instantly display safety problems. Consolidating controls on an IDEC touchscreen eliminates costly investments in wiring and installation of multiple pushbutton indicators on a traditional control panel. Just think how you can benefit with touchscreens.

Expansion I/O

An expansion digital I/O module gives you the option of expanding your system with 16 DC inputs and 16 transistor outputs for basic PLC control (excluding 4.6" HG1F touchscreen).

Basic Data Representation

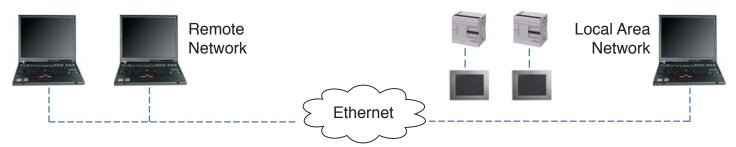
A built-in software library of over 5000 bitmapped images lets you graphically represent al-

most any plant activity or equipment that you want to monitor or control. In addition to representing meters, bar graphs and switches, you can also incorporate keypads to facilitate changing values. Our user-friendly programming software lets you

design each screen by simply selecting objects from a pull-down menu or from a row of object icons and dropping it onto the screen work area. All bitmap images are available in 256 colors and are easily re-configurable.

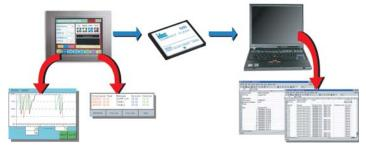


Ethernet Support



The built-in 10BaseT Ethernet port found on the 10.4" and 12.1" touchscreens allow communications with PLCs using Ethernet/IP, Modbus TCP/IP or IDEC networking protocol. The touchscreens also allow you to remotely monitor machine-operating status via the Internet or your Local Area Network using any web browser. Regardless of your location, you can use your PC's browser (Netscape or Internet Explorer) to collect data about any touchscreen project. You can efficiently monitor and manage production activity from your office without the time or expense of travel.

Recipe, Alarm and Trend Logging



The Recipe function allows you to conveniently set operational parameters, which can be individually defined for different processes. The Alarm function stores historical events with a date and time stamp compliant to the ISA (Instrument Society of America) Standards, adding additional options to display and manage alarm messages. Trend Logging expresses data in graphical form according to the time period you define. Using these functions, you can quickly view production information and collect and manage data.

Compact Flash Card



OI Touchscreens (excluding 4.6" HG1F) support Compact Flash (CF) Cards with up to 512 MB of memory. In addition to storing recipe, alarm and trending data, the CF Card can also store screen captures in a BMP format for documentation purposes. The CF Card can hold one or more projects and you can easily transfer a project directly to another touchscreen by simply inserting the card into the second touchscreen and downloading what you need.





To meet your application needs, IDEC offers 12.1" and 10.4" TFT LCD screens, and 4.6" and 5.7" STN LCD screens that come with 256 colors or in monochrome to provide you with either multicolored or gray scale graphics. All screens have high pixel resolution and super bright LCD screens with 400 cd/m² for the 12.1", 450 cd/m² for the 10.4" screen, 250 cd/m² for the 5.7" and 500 cd/m² for the 4.6" screen to provide sharp quality images, with RS-232 / RS-485 / RS-422 communication. In addition, all IDEC

Touchscreens communicate with IDEC as well as many other industry leading PLC manufacturers.

Their slim body style of: 35.3mm depth for the 4.6" HG1F, 50mm depth for the 5.7" HG2F, 49.6mm depth for the 10.4" HG3F, and 52.1mm depth for the 12.1" HG4F, provide an advantage in space in a panel.

Support of Leading Manufacturer's PLCs

IDEC Touchscreen communications capabilities expand well beyond IDEC brand PLCs. Other major PLC manufacturers supported are: Allen Bradley, Mitsubishi, Omron, Automation Direct (Koyo), Keyence, GE, Modicon, Siemens, Sharp, Hitachi, Schneider, Yaskawa, Fanuc, Matsushita Electric Works (Panasonic) and Yokogawa.

The 10.4" and 12.1" IDEC Touchscreens can remotely communicate with multiple devices or PLCs over an Ethernet network, using Ethernet/IP, Modbus TCP/IP, or IDEC 1:N drivers. Only one centrally located IDEC touchscreen is necessary to communicate with up to 16 PLCs that are located in different locations. The Ethernet/IP driver supports the following Allen Bradley Series PLCs: Micrologix, SLC500, PLC5 and ControlLogix.

Approvals and International Ratings

The OI Touchscreen Family is UL listed for use in hazardous locations (Class I Div. 2). In addition the 4.6" and 5.7" screens are IP65 and Nema Type 13 rated, while the 10.4" and 12.1" screens are IP66, Nema Type 4, 4X, 13 rated so they can be used in the most demanding industrial applications.



OI Link Communication



This permits a single PLC to communicate with multiple IDEC touchscreens, where one touchscreen serves as the master and up to 15 as slaves. An OI Link will accommodate communications over a maximum distance of 200 meters. The OI Link should be used whenever you are using more than one touchscreen in a location to monitor and control a single PLC.

1:N PLC Communication



This mode allows a single IDEC touchscreen to communicate with multiple PLCs. It is used when you need only one centrally located touchscreen to monitor and control PLCs in different locations. Depending on the PLC type, a maximum of 31 PLCs can be connected to one touchscreen. PLC manufacturers supported for 1:N communication are: IDEC OpenNet Controller and MicroSmart family, Automation Direct (Koyo): DirectLogic-DL205/405 and Modicon: Modbus RTU.

Pass Thru Function

This function lets you download a PLC program from a PC through the touch-screen without interrupting operations. Only one cable is needed to program both units. The Pass Thru communications function is applicable to the following PLCs: IDEC OpenNet Controller and MicroSmart family, and Mitsubishi MELSEC-FX, FX3UC and Q.

Printer Function



Use this capability to print alarm data so a hard-copy record of specific events can be maintained. Copies of screens can also be printed when needed for documentation. Serial printers are supported on all OI Touchscreens, while Parallel Printers are supported on 10.4" and 12.1" models.

Barcode Reader Support

IDEC Touchscreens provide a serial port that you can configure for use by special communication devices such as barcode readers. A barcode reader can send data directly to the touchscreen, where it can be used for quick viewing before being transferred to the PLC for further data manipulation.



Debugging Functions

Two modes are available for either monitoring data or troubleshooting. Once you download the project you created in WindO/I-NV2 to the touchscreen, you can use the Debugging Mode to communicate directly with the touchscreen and switch between screens or view and modify batch data from the controls of your PC. In Simulation Mode, you can use simple On/Off control without connecting to the PLC.



WindO/I-NV2

Programming Software

Easy Programming: Intuitive Drag & Drop Functionality

The WindO/I-NV2 software for all OI Touchscreens is the programming tool that lets you create colorful graphical interfaces to visualize operating conditions. The software is very intuitive with drag and drop functionality. The Help menus are a great source of information and a built-in library of bitmaps provides over 5000 images to help expand your creativity. The software also includes a debug function where you can go online with the touchscreen for monitoring and changing data.

Flexible Screen Display for Efficient Editing

With WindO/I-NV2 software, screens can be easily arranged. A total of 3000 base screens can be created (as allowed by the memory size). Sub-screens known as pop-up menus can be resized, made (showing backgrounds) using the superimpose function, and can be made to appear anywhere inside the base screen.

Easy to manage Projects and Screens

Screens and Project Settings List:

- Screens can be duplicated and their properties can be changed easily.
- Project settings can be edited.
- · Devices, text, and images can be imported or exported.

Screen Preview List:

• Screens can easily be selected using the preview image function.

Object List:

Each object displays its properties such as; type of device used, conditions and operations.

•••••

Buttons:

• A button selected from an object list is shown on the editing screen.

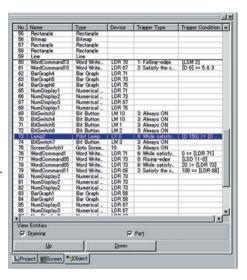
Extensive Image Library



A built-in symbol library provides over 5000 symbols to help you create cutting-edge graphical screens. Image data from BMP, JPG, DXF, WMF, and ICO files can also be imported.



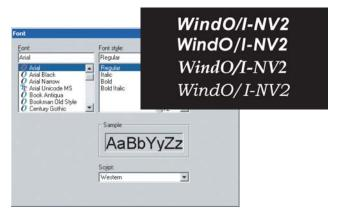






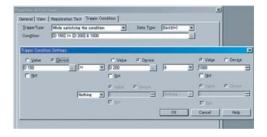
WindO/I-NV2 Software, con't

Compatible with Standard Windows™ Fonts



Fonts used in Windows™ can be used on the OI Touchscreens, making it possible to choose from a variety of text styles.

Easy Programming of Operating Conditions



 Operating conditions for objects such as switches, lamps, bit/word write, screen switching, and many more are easy to use. Step by step wizards guide the user through the set-up process.

Create Recipes to set parameters for different processes

- · Upload or download parameters to and from the PLC
- 1,024 available channels; store up to 8,000 parameters per channel

Set up Alarm Log function for messages and alerts

- Monitors alarm conditions from a PLC and stores historical events with a date and time stamp
- · Meets ISA standards for visual alarm management
- Select size and contrast of alarm message and status
- Scroll a list of alarm messages

Create Trend Graphs to monitor critical data points

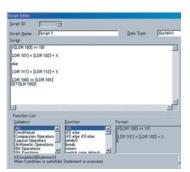
- Quickly view production information
- Collect and manage data
- Up to 16 channels in a graph

Multilingual Capabilities for Worldwide Applications



- The OI Touchscreen family can support other languages. With the text group function you can create a text database in different languages. Once the touchscreen is in a different country (e.g. China or Mexico) the customer can easily switch all text messages from English to Chinese or Spanish by a touch of a button.
- Windows 2000, Vista and XP make it possible to input Japanese, Simplified Chinese, Traditional Chinese, and Korean languages, Western European languages (English, German, French, Italian, Spanish, Dutch, Norwegian, Danish, Finnish, Swedish, etc.) Central European languages (Czech, Hungarian, Romanian, Croatian, Slovene, Polish, and Slavic), Baltic languages, Cyrillic languages (Russian, Ukranian, Bulgarian, Macedonian).

Script function



- Users with programming knowledge in C can combine conditional statements, mathematical operations and other functions to create simple and complex processes.
- Greatly reduce the programming required in the PLC.
- A syntax check function is also available to provide easy program troubleshooting.

Security function

Provides different levels of security and restrictions for multiple users on editing projects or displaying screens and objects.

Available Functions

		Availar				
				HG2F		
Category	Item	HG1F			HG3F	HG4F
			Standard	CC Switch Option		
	PLC link communication DM link communication	√ √	√ √	√ √	√ √	√ √
Communication	OI link communication	√ √	V √	V √	V √	V
	Ethernet	_	-	_	√	√ √
	No host	√	√	√	√	V
User Memory		1 MB	2 MB	2 MB	8 MB*	8 MB*
	RS232C/RS485 (422)	√	√	√	√	√
Interface	Ethernet CF card slot	_ _		<u> </u>	√ √	√ √
	Parallel	_	_		√ √	√ √
Display Color	256 colors	_	√	√	√	√
	Monochrome	√	√	√	-	_
Brightness	(cd/m²)	500	250	250	450	400
Resolution	(pixels)	300 x 100	320 x 240	320 x 160**	640 x 480	800 x 600
Touch Switch		_	16 x 12	16 x 8	32 x 24	40 x 30
CC Switch		-	_	4 x 1 row (bottom)	_	_
Expansion Unit	Digital I/O unit	_	√	√	√	√
•	System program download	√	√	√	√	√
	Font download	√	√	√	√	1
	Download via Ethernet	_	_		√ !	√
Features	Download via OI link Project transfer via CF card	√ —	√ √	√ √	√ √	√ √
	Printer output	√	√ √	V √	√ √	√
	Backlight replacement	√	√	V	√ √	√
	Environment resistance	√	√	√	√	√
	Simulation	√ ,	1	√	√ '	√
	Pass through Device monitor	√ .l	√ -/	√ ./	√ -/	√ ./
	Web server function	V		V —	V √	J
	Overlapped screens	√	√	√	√	, √
	Sub-screen superimpose	√	√	√	√	√
Functions	Text group switching	√	√	√	√	√
	Script	√	√	√ 	√	√ ,
	Part operating condition setting Alarm log	V √	V V	V	V J	V
	Logging	V √	V √	V √	V √	V √
	Recipe	√	√	√	√	V
	Password setting	√	√	√	√	√
	Bit button	√ ,	√	V	√	V
	Word button Goto screen button	√ √	√ √	√ √	√ √	√ √
	Print button	√ √	√ √	V	V √	J
	Key button	√	√	√	√	V
	Keypad	√	√	√	√	√
	Selector switch	√	√	√	√	V
	Potentiometer Numerical input	√ √	√ √	√ √	√	√ √
	Character input	V	V	V	V	J
	Pilot lamp	√ ·	√ √	V	√ √	, V
	Picture display	√	√	√	√	√
	Message display	√	√	√	√	√
Parts	Message switching display	√ 	√	V	√ !	V
	Alarm list display Alarm log display	1	√ √	√ √	√ √	V
	Numerical display	V √	V √	V √	V √	√ √
	Bar graph	√	√	V	√	√
	Trend chart	√ .	√	√ ,	√	V
	Pie chart Motor	√	√ 1	V	√ !	V
	Meter Calendar	√ √	√ √	√ √	√ √	√ J
	Bit write command	√ √	√ √	V √	√ √	V
	Word write command	√	√	√	√	√
	Goto screen command	√	√	√	√	√
	Timer	√	√	√ /	√ 	√
		1		√	V	√
	Print command	1	√ √	J	1	J
		√ √ √	√ √	√ √	√ √	√ √
	Print command Screen print command	√ √ √	√	√ √ √	√ √ √	√ √ √
	Print command Screen print command Debugging Log data upload tool Graphic library tool	V V V	√	√ √ √ √	√ √ √ √	\ \ \ \ \
	Print command Screen print command Debugging Log data upload tool Graphic library tool Screen import	√ √	\ \ \ \ \ \ \	√ √ √	√ √ √	\ \ \ \ \ \ \ \ \
	Print command Screen print command Debugging Log data upload tool Graphic library tool Screen import Text browser	\ \ \ \ \ \ \ \ \ \ \	√ √ √	√	√	\ \ \ \ \ \ \ \ \ \
	Print command Screen print command Debugging Log data upload tool Graphic library tool Screen import Text browser Device browser	√ √ √	√ √ √ √ √	√ √ √ √	\ \ \ \ \ \	\display \di
WindO/I-NV2 Functions	Print command Screen print command Debugging Log data upload tool Graphic library tool Screen import Text browser	√ √	\ \ \ \ \ \ \	√ √ √	√ √ √	\frac{1}{\psi}
WindO/I-NV2 Functions	Print command Screen print command Debugging Log data upload tool Graphic library tool Screen import Text browser Device browser Script browser	√ √ √	√ √ √ √ √	√ √ √ √	\ \ \ \ \ \	\ \ \ \ \ \ \ \ \ \ \ \ \ \
WindO/I-NV2 Functions	Print command Screen print command Debugging Log data upload tool Graphic library tool Screen import Text browser Device browser Script browser Picture browser Basic/advanced mode Preview	\ \ \ \ \ \	1 1 1 1 1 1 1	\ \ \ \ \ \ \	\ \ \ \ \ \ \ \ \	\ \ \ \ \ \ \ \ \ \ \ \ \ \ \ \ \ \ \
WindO/I-NV2 Functions	Print command Screen print command Debugging Log data upload tool Graphic library tool Screen import Text browser Device browser Script browser Picture browser Basic/advanced mode Preview Windows font	\ \ \ \ \ \	1 1 1 1 1 1 1	\ \ \ \ \ \ \	\ \ \ \ \ \ \ \ \	\frac{1}{\psi}
WindO/I-NV2 Functions	Print command Screen print command Debugging Log data upload tool Graphic library tool Screen import Text browser Device browser Script browser Picture browser Basic/advanced mode Preview	\ \ \ \ \ \ \	1 1 1 1 1 1 1 1	V V V V V	\ \ \ \ \ \ \ \ \ \ \ \	\ \ \ \ \ \ \ \ \ \ \ \ \ \ \ \ \ \ \

*2

^{*2}MB used for OS **four tactile push regions (40 x 70 pixels)

Part Numbers

OI Touchscreen

	Part Numbers	Bezel Color	Description
	HG4F-JT22TFW	Light Gray	Color TFT LCD Touchscreen
12.1"	HG4F-JT22TFB	Black*	Color TFT LCD Touchscreen
	HG4F-JT22TFW-DH485-500	Light Gray	Color TFT LCD Touchscreen with DF1 / DH485 converter/cable package for SLC 500 (w/RJ45 connector)
	HG3F-FT22TFW	Light Gray	Color TFT LCD Touchscreen
10.4"	HG3F-FT22TFB	Black*	Color TFT LCD Touchscreen
	HG3F-FT22TFW-DH485-500	Light Gray	Color TFT LCD Touchscreen with DF1/DH485 converter/cable package for SLC 500 (w/RJ45 connector)
	HG2F-SS22VCF	Light Gray	Color STN LCD Touchscreen
5.7"*	HG2F-SB22VCF	Light Gray	Monochrome STN LCD Touchscreen
3.7 "	HG2F-SS22VCF-DH485-500	Light Gray	Color STN LCD Display with DF1 / DH485 converter/ cable package for SLC500 (w/RJ45 connector)
	HG2F-SB22VCF-DH485-500	Light Gray	Monochrome STN LCD Display with DF1 / DH485 converter / cable package for SLC500 (w/RJ45 connector)
5.7" with	HG2F-SS52VCF	Light Gray	Color STN LCD Touchscreen w/ CC Click Tactile Touchbutton Technology
CC Click	HG2F-SB52VCF	Light Gray	Monochrome STN LCD Touchscreen w/ CC Click Tactile Touchbutton Technology
	HG1F-SB22BF-W	Light Gray	Monochrome STN LCD Touchscreen, RS-232 comm.
A C"	HG1F-SB22BF-B	Black	Monochrome STN LCD Touchscreen, RS-232 comm.
4.6"	HG1F-SB22YF-W	Light Gray	Monochrome STN LCD Touchscreen, RS-485/RS-422 comm.
	HG1F-SB22YF-B	Black	Monochrome STN LCD Touchscreen, RS-485/RS-422 comm.



^{*}Black bezel models available upon request.

Accessories

Accessories

Accessory	Description	Part Number
Programming Tools	WindO/I-NV2 Programming software for all IDEC Touchscreen Series	HG9Y-ZSS2W
Programming roots	Cable connecting PC to Touchscreen via RS-232 Serial Port	HG9Z-XCM1A
Converters	USB to RS-232 Convertor for PCs without Serial Ports	FC4A-USB
Converters	AB SLC500 (w/RJ45 connector) DF1 / DH485 Communication Package for HG2F/3F/4F	HG9Z-GWDF1DH485-3
	AB SLC500 (w/RJ45 connector) DF1 / DH485 Communication Package for 4.6" HG1F	HG9Z-GWDF1DH485-4
	For 12.1" HG4F (minimum order quantity is 2 pcs.)	HG9Z-4DAP
Protective Sheet	For 10.4" HG3F (minimum order quantity is 2 pcs.)	HG9Z-3DAP
Protective Sheet	For 5.7"HG2F (minimum order quantity is 5 pcs.)	HG9Z-2D2
	For 4.6" HG1F (minimum order quantity is 5 pcs.)	HG9Z-1D
	For 10.4" HG3F & 12.1" HG4F (minimum order quantity is 10 pcs.)	HG9Z-4K1
Mounting Clips	For 5.7" HG2F (minimum order quantity is 4 pcs.)	HG9Z-2K1
	For 4.6" HG1F (minimum order quantity is 10 pcs.)	SLD-K02
	For 12.1" HG4F	HG9Z-4FB
DI	For 10.4" HG3F	HG9Z-3FB2
Replacement Backlight	For 5.7" HG2F	HG9Z-2B1
	For 4.6" HG1F	HG9Z-1FB
OI Link Unit	For all OI touchscreens	HG9Z-2G1
22 Daint Digital I/O	For 10.4" HG3F & 12.1" HG4F (16 Inputs & 16 Outputs)	HG9Z-3P102
32 Point Digital I/O	For 5.7" HG2F (16 Inputs & 16 Outputs)	HG9Z-2P101
Compact Flash Card	128MB CF Card for 5.7" HG2F, 10.4" HG3F, 12.1" HG4F	HG9Z-MF128
Replacement Battery	Lithium Battery for 4.6" HG1F	HG9Z-XR1

Communication & Networking		
Jommunication & Networking		
communication & Netwo		,
communication & Ne	20	
communication &	Ž	
communication of the contraction		
ommuni.	ati	
JE O		
	د	

Manufacturer	Series	Applicable CPU	Communication Type	Communication Module Required	HG1F Comm. Cable P/N	HG2F/3F/4F Comm Cable P/N
			RS232	PF2-CLA		
	FA-3S	PF3S-CP12/CP13	nozoz	PF3S-SIF2		
	1A-33		RS485	PF3S-SIF4	Contact IDEC*	Contact IDEC*
		PF3S-CP11/CP11T	RS232	PF2-CLA		
	FA-2J	PF2J	110202	112 007		
	Micro3	FC2A	RS485	Built-in Port	HG9Z-1C121A	HG9Z-3C115A
	Micro3C	FC2A-%C	RS232	Built-in Port	HG9Z-XC183	HG9Z-3C125A
			RS485	Built-in Port	HG9Z-1C131A	HG9Z-2C145A
IDEC			RS232	Built-in Port	HG9Z-XC183	HG9Z-3C125A
.520	OpenNet	FC3A	RS485	Built-in Port	HG9Z-1C131A	HG9Z-2C145A
			Ethernet	FC4A-SX5ES1E	Not Supported	CAT 5 Ethernet Crossover cable
				Built-in Port	FC4A-KC1CA	
	Missas Caracat /Dantas		RS232	FC4A-PC1/HPC1	HG9Z-XC183 or FC4A-KC1CA	FC4A-KC2CA
	MicroSmart/Pentra MicroSmart	FC4A, FC5A	RS485	FC4A-PC2/HPC2	HG9Z-1C121A	HG9Z-3C115A
			110400	FC4A-PC3/HPC3	HG9Z-1C131A	HG9Z-2C145A
			Ethernet	FC4A-SX5ES1E	Not Supported	CAT 5 Ethernet Crossover cable
	PLC-5	1785	RS232	Built-in Port	Contact IDEC*	
				1770-KF2		Contact IDEC*
			RS422	Built-in Port		OUITAUL IDEU
				1770-KF2		
			Ethernet	1785-ENET	Not Supported	CAT 5 Ethernet Crossover cable
	PLC-5E	1785	Ethernet	Built-in Port	Not Supported	CAT 5 Ethernet Crossover cable
			RS232	Built-in Port	HG9Z-XC100	HG9Z-2C125A
	SLC-5/03, SLC- 5/04, SLC5/05	1747-L53, 1747-L54, 1747-L55	DH485	Built-in Port	please purchase IDEC converter: HG9Z- GWDF1DH485-4 (DF1-DH485 converter)	please purchase IDEC converter: HG9Z-GWDF1DH485 (DF1-DH485 converte
Allen Bradley			Ethernet	1761-NET-ENI	Not Supported	CAT 5 Ethernet Crossover cable
	SLC5/05	1747-L55	Ethernet	Buit-in Port	Not Supported	CAT 5 Ethernet Crossover cable
	MicroLogix 1000,		RS232	Built-in Port	HG9Z-XC500	HG9Z-2C135A
	1100, 1200, 1500	1761, 1762, 1763, 1764	Ethernet	1761-NET-ENI	Not Supported	CAT 5 Ethernet Crossover cable
	MicroLogix 1100	1763	Ethernet	Built-in Port	Not Supported	CAT 5 Ethernet Crossover cable
			RS232	Built-in Port	Contact IDEC*	Contact IDEC*
	ControlLogix	1756	Ethernet	1756-ENBT	Not Supported	CAT 5 Ethernet Crossover cable
			RS232	Built-in Port	Contact IDEC*	Contact IDEC*
	CompactLogix	1768, 1769	Ethernet	Buit-in Port	Not Supported	CAT 5 Ethernet Crossover cable
	FlexLogix	1794-L33, 1794-L34	RS232	Built-in Port	Contact IDEC*	Contact IDEC*

^{1. *} Consult IDEC for wiring schematic and cable.
2. Visit www.idec.com/oi for the most up-to-date list of cables.



Manufacturer	Series	Applicable CPU	Communication Type	Communication Module Required	HG1F Comm. Cable P/N	HG2F/3F/4F Comm Cable P/N
	Direct Logc 05	DL05	Ethernet	D0-ECOM/D0-ECOM100	Not Supported	CAT 5 Ethernet Crossover cable
	Direct Logc 06	DL06	Ethernet	D0-ECOM/D0-ECOM100	Not Supported	CAT 5 Ethernet Crossover cable
		D2-240	RS232	Built-in Port	HG9Z-XC400	Contact IDEC*
	Direct Logic 205	Do 040 Do 050 Do 050 4		D2-ECOM		0.47 = 5.1
utomation	Difect Logic 200	D2-240, D2-250, D2-250-1, D2-260	Ethernet	D2-ECOM-F	Not Supported	CAT 5 Ethernet Crossover cable
irect (Koyo)				D2-ECOM100		
			RS232	Built-in Port		
		D4-430, D4-440	110202	D4-DCM	Contact IDEC*	Contact IDEC*
	Direct Logic 405		RS422	Built-in Port		
	Direct Logic 400			D4-ECOM		OAT F Fil
		D4-430, D4-440,D4-450	Ethernet	D4-ECOM-F	Not Supported	CAT 5 Ethernet Crossover cable
				D4-ECOM100		
	S7-200	CPU 212, 214, 215, 216, 221, 222, 224, 224XP, 226, 226XM	RS485	Built-in Port	Contact IDEC*	HG9Z-2C155A
	S7-300	CPU 313, 314, 315,	RS232	CP-340-RS232C or CP-341-RS232C		Contact IDEC*
iemens		315-2DP, 316, 318		CP-340-RS 422/485 or CP-341-RS 422/485		
	S7-400	CPU 412, 414, 416, 416F-2, 417	RS485	CP-440-RS 422/485 or CP-441-RS 422/485	Contact IDEC*	
			RS232	CP-440-RS232C or CP-441-RS232C		
		TWDLCA10DRF	RS485	Built-in Port	HG9Z-1C121A	HG9Z-3C115A
		TWDLCA*DRF (*16,24,40 CPUs)	RS485	Built-in Port	HG9Z-1C121A	HG9Z-3C115A
			RS232	TWD NAC 232D	HG9Z-XC183	HG9Z-3C125A
			RS485	TWDNAC485D	HG9Z-1C121A	HG9Z-3C115A
			RS485	TWDNAC485T	HG9Z-1C131A	HG9Z-2C145A
			RS485	Built-in Port	HG9Z-1C121A	HG9Z-3C115A
chneider	Twido		RS232	TWDN0Z232D	HG9Z-XC183	HG9Z-3C125A
elemecanique,			RS485	TWDN0Z485D	HG9Z-1C121A	HG9Z-3C115A
quareD)		TWDLMDA*DTK/DUK/DRT (* 20 & 40 CPUs)	RS485	TWDNOZ485T or TWDX- CPODM+ TWDNAC485T	HG9Z-1C131A	HG9Z-2C145A
		(20 & 40 Gros)	RS485	TWDXCPODM + TWD- NAC485D	HG9Z-XC183	HG9Z-3C125A
			RS232	TWDXCPODM + TWD- NAC232D	HG9Z-1C121A	HG9Z-3C115A
	Momentum	171CCC96020	RJ-45 Ethernet Port	Built-in RJ-45 Port	Not Supported	CAT 5 Ethernet Crossover cable
thers	Others	Any PLCs that support MOD- BUS/TCP protocol	RJ-45 Ethernet Port	Built-in RJ-45 Port	Not Supported	CAT 5 Ethernet Crossover cable
		FP0	RS232	Built-in-Port	HG9Z-XC300	HG9Z-2C165A
anasonic	rp.		DC222	Built-in-Port		
Aromat)	FP	FP1	RS232	AFP8550	Contact IDEC*	Contact IDEC*
			RS422	Built-in-Port		

Operator Interfaces

Automation Software

Power Supplies

Communication & Networking

 ^{*} Consult IDEC for wiring schematic and cable.
 Visit www.idec.com/oi for the most up-to-date list of cables.

Manufacturer	Series	Applicable CPU	Communication Type	Communication Module Required	HG1F Comm. Cable P/N	HG2F/3F/4F Comm Cable P/N
				Built-in-Port		HG9Z-2C165A
			RS232	FPG-COM1 (AFPG801)		
		FP Sigma		FPG-COM2 (AFPG802)		
anasonic			RS485	FPG-COM3 (AFPG803)		
Aromat) con't	FP			Built-in-Port	Contact IDEC*	Contact IDEC*
		FP10, FP10SH		AFP3462		
			RS232	Built-in-Port		
		FP2, FP2SH		AFP3462		
			RS232	AJ71C24-S3/S6/S8 or AJ71UC24	HG9Z-XC145	HG9Z-3C135A
		A1N, A2N, A3N	RS485	AJ71C24-S3/S6/S8 or AJ71UC24	0 + + IDF0*	0 / 1050*
		A1SH	RS485	A1SJ71C24-R2/R4 or A1SJ71UC24-R2/R4	Contact IDEC*	Contact IDEC*
		AISH	RS232	A1SJ71C24-R2/R4 or A1SJ71UC24-R2/R4	HG9Z-XC203	HG9Z-3C145A
		A2CCPUC24	RS232	Built-in-Port	HG9Z-XC203	
		AO 10 AO 1011	RS232	A0J2-C214-S1	HG9Z-XC145	HG9Z-3C135A
		A0J2, A0J2H	RS485	A0J2-C214-S1		
	MELSEC-A	A2A A2A A2H A2H A4H	RS485	AJ71C24-S6/S8 or AJ71UC24	Contact IDEC*	Contact IDEC*
		A2A, A3A, A2U, A3U, A4U	RS232	AJ71C24-S6/S8 or AJ71UC24	HG9Z-XC145	HG9Z-3C135A
		A2US, A2USH-S1	RS232	A1SJ71C24-R2/R4 or A1SJ71UC24-R2/R4	HG9Z-XC203	HG9Z-3C145A
			RS485	A1SJ71C24-R2/R4 or A1SJ71UC24-R2/R4	Contact IDEC*	Contact IDEC*
		A2N	RS422	Built-in-Port	HG9Z-XC255	
⁄litsubishi		A1SJH, A1SH, A2SH, A2C, A0J2H				HG9Z-3C165A
		A2A, A3A, A2US, A2USH				
		A2U, A2USH-S1				
		QOOCPU, QO1CPU			HG9Z-XC265	
		Q02CPU	RS232	Built-in-Port		Contact IDEC*
		Q02CPU-A				
	MELSEC-Q	Q02СРU, Q02НСРU, Q06НСРU,	RS232	QJ71C24, QJ71C24N QJ71C24N-R2	HG9Z-XC203	HG9Z-3C145A
		Q12РНСРU, Q25НСРU	RS485	QJ71C24 , QJ71C24N QJ71C24N-R2	Contact IDEC*	Contact IDEC*
		Q00JCPU,Q00CPU,Q01CPU,Q02 CPU,Q02HCPU,Q06HCPU,Q12H CPU,Q25HCPU	Ethernet	QJ71E71-100 QJ71E71-B5 QJ71E71-B2"	Not Supported	CAT 5 Ethernet Crossover cable
			RS232	AJ71QC24N-R2	HG9Z-XC145	HG9Z-3C135A
			RS485	AJ71QC24N, AJ71QC24N-R4	Contact IDEC*	Contact IDEC*
	MELSEC-QnA	Q4ACPU, Q4ARCPU, Q3ACPU, Q2ACPU-S1, Q2ACPU	Ethernet	AJ71QE71N3-T	Not Supported	CAT 5 Ethernet Cros
		an 101 0 01, an 101 0	Ethernet	AJ71QE71N-B2	Not Supported	CAT 5 Ethernet Cros over cable
			Ethernet	AJ71QE71N-B5	Not Supported	CAT 5 Ethernet Cros

^{2.} Visit www.idec.com/oi for the most up-to-date list of cables.



Manufacturer	Series	Applicable CPU	Communication Type	Communication Module Required	HG1F Comm. Cable P/N	HG2F/3F/4F Comm Cable P/N
			RS232	A1SJ71QC24N-R2	HG9Z-XC203	HG9Z-3C145
			RS485	A1SJ71QC24N	Contact IDEC*	Contact IDEC*
		Q2ASH CPU-S1, Q2ASHCPU,	Ethernet	A1SJ71QE71N3-T	Not Supported	CAT 5 Ethernet Cross- over cable
		Q2ASCPU-S1, Q2ASCPU	Ethernet	A1SJ71QE71N-B2	Not Supported	CAT 5 Ethernet Cross over cable
			Ethernet	A1SJ71QE71N-B5	Not Supported	CAT 5 Ethernet Cross over cable
		FX1,FX2,FX2C	RS422	Built-in Port	HG9Z-XC255	HG9Z-3C165A
		FX0,FX0N,FX2N,FX2NC,FX3U C,FX3U	RS422	Built-in Port w/ cable FX- 20P-CADP	HG9Z-XC255	HG9Z-3C165A
Mitsubishi, ontinued	MELSEC-FX	FX0,FX0N,FX2N,FX2NC,FX3U C,FX3U	RS422	Built-in Port	HG9Z-XC245	Contact IDEC*
ontinada			RS232	FX2N-232-BD	Contact IDEC*	Contact IDEC*
		FX2N	RS422	FX2N-422-BD and FX-20P- CADP	HG9Z-XC255	HG9Z-3C165A
				FX2N-422-BD	HG9Z-XC245	Contact IDEC*
		FX1N	RS232	FX1N-232-BD	Contact IDEC*	Contact IDEC*
			RS422	FX1N-422-BD and FX-20P- CADP	HG9Z-XC255	HG9Z-3C165A
				FX1N-422-BD	HG9Z-XC245	Contact IDEC*
		FX3UC, FX3U	RS422	Built-in Port	HG9Z-XC255	HG9Z-3C165A
			RS232	FX3U-232ADP	Contact IDEC*	Contact IDEC*
			110232	FX3U-232-BD	Contact IDEC*	Contact IDEC*
		CPM1, CPM1A	RS232	CPM1-CIF01	HG9Z-XC213	HG9Z-3C155A
		CPM2A	RS422	CPM1-CIF11	Contact IDEC*	Contact IDEC*
			RS232	Built-in-Port	HG9Z-XC213	HG9Z-3C155A
			110202	CPM1-CIF01	11032-70213	11032-30133A
				C120-LK201-V1	_	
			RS232	C500-LK201-V1	HG9Z-XC155	HG9Z-3C135A
		C500, C500F, C1000H, C2000, C2000H		C500-LK203		
		0200011	RS422	C120-LK202-V1		
			N3422	C500-LK201-V1	Contact IDEC*	Contact IDEC*
mron	SYSMAC-C		RS422	C500-LK203		
		C1000HF	RS232	C500-LK203	HG9Z-XC155	11007 0040FA
		COUNT	RS232	C200H-LK201	HG9Z-XC155	HG9Z-3C135A
		C200HS	RS422	C200H-LK202	0	0 1 1550*
			RS422	C200HW-C0M03/06	Contact IDEC*	Contact IDEC*
		C200HE, C200HG, C200HX	Doogo	C200H-LK201	HG9Z-XC155	HG9Z-3C135A
			RS232	C200HW-C0M02/040/5/06	HG9Z-XC213	HG9Z-3C155A
		C120 C120F	RS232	C120-LK201-V1	HG9Z-XC155	HG9Z-3C135A
		C120, C120F	RS422	C120-LK202-V1	Contact IDEC*	Contact IDEC*
		CQM1H, C200HS- CPU21/23/31/33	RS232	Built-in-Port	HG9Z-XC213	HG9Z-3C155A

Automation Software

Power Supplies

Communication & Networking

 ^{*} Consult IDEC for wiring schematic and cable.
 Visit www.idec.com/oi for the most up-to-date list of cables.

PLCs

Manufacturer	Series	Applicable CPU	Communication Type	Communication Module Required	HG1F Comm. Cable P/N	HG2F/3F/4F Com Cable P/N
	SYSMAC-C	C200HE-CPU42, C200HG- CPU43/63, C200HX-CPU44/64	RS232	Built-in-Port		
				Built-in-Port	HG9Z-XC213	HG9Z-3C155A
mron con't	CS1	CS1G, CS1H	RS232	CS1W-SCB41 (port1)		
			RS422	CS1W-SCB41 (port2)	Contact IDEC*	Contact IDEC*
	CJ1	CJ1M, CJ1H, CJ1G	RS232	Built-in-Port	HG9Z-XC213	HG9Z-3C155A
	Conventional KV	KV 10, 16, 24, 40, 80				
Kevence	Visual KV	KV-10,16,24,40	RS232	Built-in-Port		
,	KV-700/1000	KV-700, KV-1000	RS232/485/422	KV-L-20R	Contact IDEC*	
	VersaMax	10 I/Os, 14 I/Os	RS232	Built-in-Port		
	Nano/Micro	23 I/Os, 28 I/Os	RS485	Built-in-Port	HG9Z-XC273A	
GE Fanuc	Series 90-30	CPU 311, 313, 323, 331, 341, 350, 351, 352, 360, 363, 364, 374	RS485	Built-in-Port		
	0000 00 00	CPU 331, 341, 350, 351, 352, 360, 363, 364, 374	RS232 RS485	IC693CMM311		Contact IDEC*
	New Satellite JW	JW-21CU, JW-22CU, JW- 31CUH/H1, JW-32CUH/H1, JW-33CUH/H1/H2/H3	RS485	JW-21CM		
SHARP		JW-50CU/CUH, JW-70CU/ CUH, JW-100CU/CUH	RS485	JW-10CM		
		JW-22CU, JW-70CU/CUH, JW-100CU/CUH	RS232	Built-in Port	_	
		JW-32CUH/H1, JW-33CUH/ H1/H2/H3	RS232	Built-in Port		
			RS485	Duilt iii i oit		
		10mini S10mini	RS485	Buit-in Port		
			RS232	LQE160		
	S10mini		RS485	LQE165	Contact IDEC*	
			RS232	LQE560	Contact IDEC*	
Hitachi			RS485	LQE565		
			RS232 RS485	Buit-in Port		
	S10V	LQP510	RS232	LQE560		
			RS485	LQE565		
	TOYOPUC-PC2J	PC2J	RS485	Buit-in Port		
JTEKT(TOYODA)	TOVODIJO DOG I	PC3J	RS485	Buit-in Port		
	TOYOPUC-PC3J	PC3JD, PC3JG	RS485	Buit-in Port		
Toshiba Machine	TC200	TC3-13B1	RS232	Buit-in Port		
Vorks	TCmini	TC03-01, TC03-02	RS232	Buit-in Port		
YASKAWA ELECTRIC CORPORATION	Machine Controller	MP920, MP930, MP2300	RS232 RS232	Buit-in Port 217IF	-	
		Power Mate-MODEL D	RS422	Buit-in Port		
FANUC	Power Mate	16i, 160i	RS232	Buit-in Port		

Visit www.idec.com/oi for the most up-to-date list of cables.



Manufacturer	Series	Applicable CPU	Communication Type	Communication Module Required	HG1F Comm. Cable P/N	HG2F/3F/4F Comm. Cable P/N
		FA-M3(F3SP05, F3SP20,	RS232	F3LC11-1N		
YOKOGAWA	FA-M3	F3SP21, F3SP25, F3SP30, F3SP35, F3SP38, F3SP53, F3SP58, F3FP36, F3BP20, F3BP30)	RS485	F3LC11-2N		
		FA-M3(F3SP05, F3SP21, F3SP25, F3SP28, F3SP35, F3SP38, F3SP53, F3SP58)	RS232	Buit-in Port		
			RS232	Buit-in Port		
			RS485	Duit-III I OI t		
			RS232	NB-RS1-AC/DC		
	FLEX-PC	NB1, NB2, NB3, NJ-CPU-E4,	RS485	ND-1131-AC/DC		
	I LLX-I G	NJ-CPU-A8, NJ-CPU-B16, NS	RS232	NJ-RS2		
			RS485	NJ-RS4		
			RS232	NS-RS1		
FUJI			RS485	110-1101		
		F55	RS232	NV1L-RS2		Contact IDEC*
		F70	RS232	NC1L-RS2		
		F7U	RS485	NC1L-RS4		
	MICREX-F	F80H, F120H, F120S, F140S,	RS232	FFU120B		
		F150S	RS485	1101200		
		F30, F50, F50H, F55, F60, F70,	RS232	FFK120A-C10		
		F70S, F80H, F81, F120H, F120S, F140S, F150S, F250	RS485			
		T1: T1-16,T1-28,T1-40	RS232	Buit-in Port		
			RS485	CU111	Contact IDEC*	
		T1S: T1-40S	RS232	Buit-in Port		
			RS485	Duit-III I Oit		
			RS485	CU111		
		T2: PU224	RS485	Buit-in Port		
	PROSEC T Series	TOF.	RS232	Buit-in Port		
		T2E: PU234E	RS485	CM231E		
Toshiba			RS232	CM232E		
		T2N: PU215N,PU235N, PU245N	RS232 RS485	Buit-in Port		
		T3/T3H: PU315, PU325, PU325H, PU326H	RS485	Buit-in Port		
	V Series	S2I/ S2E/L1/S2/S3: PU672T, PU662T, PU612E, L1PU11H,L1PU12H, S2PU82, S2PU72, S2PU32, S2PU22, S3PU65, S3PU55, S3PU45, S3PU21	RS485	Buit-in Port		
		K10S1	RS232	Buit-in Port		
		K80S, K120S, K200S	RS232	Buit-in Port		
		I/OOO	RS232	G7L-CUEB		
LS Industrial Systems	MASTER-K	K80S	RS232	G7L-CUEC		
oyateiila		Kanaa	RS232	G6L-CUEB		
		K200S	RS232	G6L-CUEC		
		K300S	RS232	G4L-CUEA		

USA: 800-262-IDEC Canada: 888-317-IDEC

 ^{*} Consult IDEC for wiring schematic and cable.
 Visit www.idec.com/oi for the most up-to-date list of cables.

General Specifications

General Specifications							
Model	HG1F	HG2F	HG3F	HG4F			
Voltage		24V DC					
Voltage Range	20.4 to 2	28.8V DC	19.2 to	28.8V DC			
Power Consumption	10W m	aximum	25W m	naximum			
Inrush Current	20A ma	aximum	15A maximu	um (cold start)			
Allowable Momentary Power Interruption		10 ms mi	nimum				
Dielectric Strength	1,000V AC, 10 mA, 1 minute be	etween power and FG terminals	1,500V AC, 10 mA, 1 minute b	etween power and FG terminals			
Insulation Resistance		n power and FG terminals C megger)	10 $M\Omega$ minimum between power and FG terminals (500V DC megger)				
Backup Battery	CR2032 lithium batteryy Life approx. 4 years (25°C)		_				
Operating Temperature		0 to 50°C (no freezing)		0 to 45°C (no freezing)			
Operating Humidity	10 to 90% RH (no condensation)	10 to 95% RH (no condensation)	20 to 85% RH (no condensation)			
Storage Temperature		−20 to +60°C (no freezing)				
Storage Humidity	10 to 90% RH (no condensation)	10 to 95% RH (no condensation)	20 to 85% RH (no condensation)			
Pollution Degree		2 (IEC 60	664-1)				
Corrosion Immunity		Atmosphere free from	m corrosive gases				
Vibration Resistance (damage limits)	10 to 20Hz amplitude 0.625 mm,	, 20 to 55Hz acceleration 9.8 m/s 2 (1	G), 2 hours per axis on each of th	ree mutually perpendicular axes			
Shock Resistance (damage limits)	147	m/s ² (15G), 11 ms, 5 shocks on each	of three mutually perpendicular	axes			
Noise Immunity	Fast transient/burst test,	common mode: Level 3, power term	inals: ±2 kV, communication line:	±1 kV (IEC/EN 61000-4-4)			
Electrostatic Discharge	E	ESD-3 (RH-1), Level 3, (contact ±6 kV	/, aerial ±8 kV) (IEC/EN 61000-4-2)			
Mounting		Panel mo	unting				
Degree of Protection	IP65 NEM	IA TYPE 13	IP66 NEMA	TYPE 4, 4X, 13			
Dimensions (mm)	147W x 47H x 39.3D	172W x 136H x 56D	324W x 240H x 56D	348W x 270H x 58D			
Weight (approx.)	280g	800g	2800g	3400g			

Specifications

Operation Specifications

operation specification	, iii o					
Model	HG1F	НС	G2F	HG3F	HG4F	
WIOUCI	IIdii	Standard	CC Switch Option	11031	11041	
Switching Element	Resistive membrane					
Touch Region Resolution	1 x 1	16 x 12	16 x 8	32 x 24	40 x 30	
CC Switch Quantity		_	4 x 1 row (bottom only)	_	_	
Operating Force	0.2 to 0.5	BN	2.5 to 5.0N	0.2 to 0.8N	0.2 to 0.8N	
Mechanical Life			1,000,000 operations			
Acknowledge Sound			Electronic buzzer			
Screen Types		Base scre	een, popup screen, system scre	een		
Number of Screens	Base screen: 3000 max., popup screen: 3015 max.	Base screen: 3000 max., popup screen: 3000 max.				
User Memory	1MB (including expansion fonts)	21	MB	8N	1B*	
Parts	Bit Button, Word Button, Goto Scre Lamp, Multi-state Lamp, Picture Di Graph, Trend Chart, Pie Chart, Met Command	splay, Message Display, Mes	sage Switching Display, Alarm	List Display, Alarm Log Displa	y, Numerical Display, Bar	
Calendar		Year, Month	, Day, Hour, Min., Sec., Day of	Week		
Print Function (support)	ES	SC/P, PC-PR: Epson VP-700 SII: DPU414		ESC/P, PC-PR, PCL, EPSON Stylus C83, C84, C87, C8	LP2500/VP-700/PX-V600/ 88, D88, HP Deskjet 3820	
Power Failure Backup		Backup data: Calendar, Id	og data, keep internal relay, ke	ep internal register		
Backup Duration		1 month (at	25°C) after full charging for tw	o days		
Battery Life	4 years (at 25°C)		_	_		
*0140 (00						



*2MB for OS

Display Specifications

Model		11045	HG2F		HG3F	HG4F
		HG1F	Color	Monochrome	Color	Color
LCD		Monochrome STN	Color STN	Monochrome STN	STN Color TFT	
Effective Display Area (mm)		115W x 39W	118.2W x 89.4H		211.2W x 158.4H	246W x 184.5H
Display Resolution		300W x 100H	320W x 240H pixels		640W x 480H pixels	800W x 600H pixels
LCD Life			50,000 hours minimum		100,000 hours minimum	60,000 hours minimum
Contrast Adju	stment	Possible in steps using the front touch screen				
Backlight			Cold-cathode tube		Cold-cathode tube (2 tubes)	
Backlight Life		50,000 hours nominal (Note)	40,000 hours nominal (Note) 50,000 hours nominal (No		nominal (Note)	
Backlight Co	ntrol	Automatic OFF				
Backlight Replacement		Possible				
	1/4 size	8 x 8 pixels (Western European language: ISO 8859-1, Central European language: ANSI 1250, Japanese katakana and symbols: JIS 8-bit code)				
Display Character Size	1/2 size	8 x 16 pixels (Western European language ISO 8859-1, Central European language: ANSI 1250, Japanese katakana and symbols: JIS 8-bit code) 16 x 32 pixels, 24 x 48 pixels, 32 x 64 pixels (Western European language: ISO 8859-1)				
Size	Full size	16 x 16 pixels (Japanese JIS first and second level characters, simplified Chinese, traditional Chinese, Korean)				
	Double size	32 x 32 pixels (Japanese JIS first level characters, Mincho font)				
	1/4 size	37 characters x 12 lines	40 characters x 30 lines (40 x 20, cc click type)	80 characters x 60 lines	100 characte	rs x 75 lines
Quantity of	1/2 size	37 characters x 6 lines	40 characters x 15 line	s (40 x 10, cc click type)	80 characters x 30 lines	100 characters x 37 lines
Characters	Full size	18 characters x 6 lines	20 characters x 15 line	s (20 x 10, cc click type)	40 characters x 30 lines	50 characters x 37 lines
	Double size	9 characters x 3 lines	10 characters x 7 line	s (10 x 5, cc click type)	20 characters x 15 lines	25 characters x 18 lines
Character Magnification		0.5, 1, 2, 3, 4, and 8 vertically and horizontally				
Character Attribute		Blink (1 or 0.5 sec period), reverse, bold, shadowed				
Graphics Type		Straight line, polyline, polygon, rectangle, circle, ellipse, arc, pie, equilateral polygons (3, 4, 5, 6, 8), paint, bitmap image				
Window Display		3 popup screens + 1 system screen				



Note: The backlight life refers to the time until the surface brightness reduces to a half after using continuously at room temperatures.

	5		
	1		
,	ě		
		2	2
	i		
	i		
	4	١	2
	i		
	5		
	(
١			

Interface Specifications				
	CF Card Interface Specifications	Parallel Interface Specifications (HG3F/4F)	Ethernet Specifications (HG3F/4F)	
Interface Specifications	Compact Flash Type I standard compliant*	_	IEEE 802.3 standard compliant, 10Base-T	
Electrical Characteristics	_	Centronics interface compliant	_	
Connector	50-pin compact flash card connector	D-sub 25-pin female connector	_	



*Memory size supports up to 512MB.

Interface Specifications

RS232C			
Electrical Characteristics	EIA RS232C compliant		
Transmission Speed	1200, 2400, 4800, 9600, 19200, 38400, 57600, 115200 bps		
Synchronization	Asynchronous		
Communication Method	Half or full duplex		
Control System	Hardware control or none		
Connector	D-sub 25-pin female connector		

RS485 (422)		
Electrical Characteristics	EIA RS485 (422) compliant	
Transmission Speed	1200, 2400, 4800, 9600, 19200, 38400, 57600, 115200 bps	
Synchronization	Asynchronous	
Communication Method	Half or full duplex	
Control System	Hardware control or none	
Connector	D-sub 25-pin female connector	

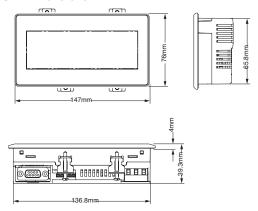
Expansion Unit (Digital I/O Unit)			
Applicable Quantity		1	
Mounting Style		Mounted on the rear of the HG unit	
	Input Points	16	
Input	Voltage	12 to 24V DC (allowable range 10 to 28V DC)	
	Isolation Method	Photocoupler	
Output	Output Points	16	
	Load Voltage	12 to 24V DC (allowable range 10 to 28V DC)	
	Isolation Method	Photocoupler	
	Output Signal	NPN open collector	
	Output ON Voltage	1.6V maximum	
	Output Current	30 mA max. per point, 200 mA total	
Connector		24-pin connector (Fujitsu FCN-365P024-AG) 2 connectors for inputs and outputs	

Maintenance Communication		
Electrical Characteristics	EIA RS232C compliant	
Transmission Speed	9600, 19200, 38400, 57600, 115200 bps	
Synchronization	Asynchronous	
Communication Method	Half duplex, proprietary protocol	
Connector	Mini DIN 8-pin connector	

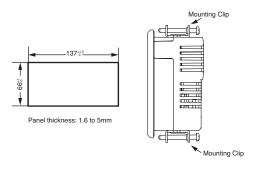
OI Link Communication		
Electrical Characteristics	EIA RS485 compliant	
Transmission Speed	38400, 57600, 115200 bps	
Synchronization	Asynchronous	
Communication Method	Half duplex, proprietary protocol	
Connector	Special connector	

Dimensions & Panel Cutouts

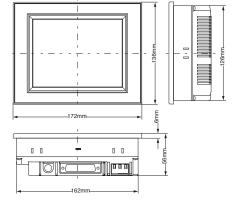
HG1F Dimensions



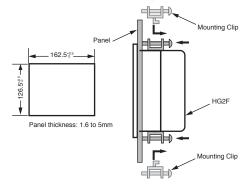
HG1F Installation Panel Layout



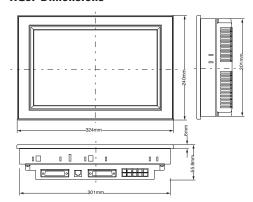
HG2F Dimensions



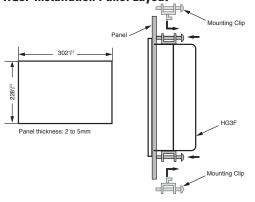
HG2F Installation Panel Layout



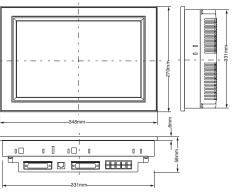
HG3F Dimensions



HG3F Installation Panel Layout



HG4F Dimensions



All dimensions in mm.

HG4F Installation Panel Layout

