

Enclosures for

XW, HW &TW

22mm Switches and Pilot Devices

Key features:

- Three compact sizes (mm): 76 x 76, 140 x 76 and 200 x 76
- Available in 1, 2, 3, 4 or 5 mounting hole configurations
- Easy installation: panel, wall or frame mountable
- · Polycarbonate enclosure cover and base, stainless steel screws
- UL Listed, RoHS Compliant
- IP65 and Nema Type 4X rated (when installed with IP65 or Nema Type 4X unit)
- · Class II electric shock protection (when installed with applicable unit)
- Ideal for high temperatures (-25 to 60°C) and corrosive environments





Specifications

o pecifica di orio		•	
Operating Conditions	Ambient temperature	−25 to +60°C (no freezing)	
	Relative humidity	45 to 85%RH (no condensation)	
	Storage temperature	−40 to +80°C (no freezing)	
	Degree of pollution	3	
Degree of Protection	IP65 (when IP65 switches and pilot devices are installed) NEMA Type 4X Indoor Use Only (when Type 4X switches and pilot devices are installed)		
Electric Shock Protection	Class II (when class II switches and pilot devices are installed)		
Material	Cover and base	Polycarbonate	
Material	Cover mounting screws	Stainless steel	
Applicable Switches and Pilot Devices	HW, TW and XW series switches, pilot devices and accessories (see note below)		
Weight (approx.)	76mm type: 125g (FB1W-111Z) 140mm type: 184g (FB2W-211Z) 200mm type: 243g (FB3W-311Z)		



Choose switches, pilot devices and accessories that match the mounting hole centers, effective depth behind the the thickness of the cover where switches and pilot devices are installed (3 mm). Enclosures with 30 or 36mm mo centers may limit the knob orientation of selector switches because the contact blocks can be mounted in one did on these mounting centers.

Enclosure Part Numbers

Size (mm)	Description	Part Number	Distance Between Hole Centers (mm)
76 x 76 x 59.5	Enclosure 1 hole, Yellow	FB1W-111Y	-
	Enclosure 1 hole, Beige	FB1W-111Z	-
140 x 76 x 59.5	Enclosure 2 hole, Beige	FB2W-211Z	50
	Enclosure 3 hole, Beige	FB2W-312Z	30
200 x 76 x 59.5	Enclosure 3 hole, Beige	FB3W-311Z	50
	Enclosure 4 hole, Beige	FB3W-413Z	36
	Enclosure 5 hole, Beige	FB3W-512Z	30



Accessories

Description	Part Number	
Plug Adaptor 13.5mm	HW9Z-PG135	
Mounting Bracket	FB9Z-PK1	

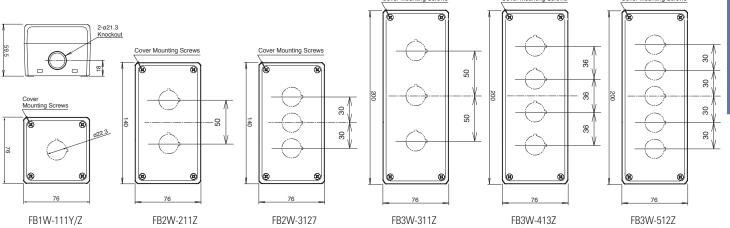


Connectors and nuts are not supplied with accessories.

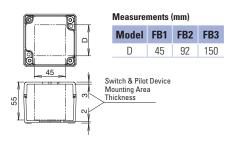
Switch and Pilot Device Accessories

Switch and Pilot Device Accessories			
	Series	Description	Part Number
)		Nameplate	HWAM, HWAQ, HWAS, HWAV
		Marking plate for nameplate	HWNP
		Anti-rotation ring	HW9Z-RL
e Di ii	HW Series	EMO switch guard	HW9Z-KG1, HW9Z-KG2, HW9Z-KG3, HW9Z-KG4
		Switch cover	HW9Z-K1, HW9Z- K11
		Pushbutton clear boot	OC-31, OC-32
		Padlock cover	HW9Z-KL1
		Nameplate	HWAV
	XW Series E-Stops	EMO switch guard	HW9Z-KG1, HW9Z-KG2, HW9Z-KG3, HW9Z-KG4
		Anti-rotation ring	HW9Z-RL
		Nameplate	NWA, NWAQ, NWAS-0, NWAL-0, NWAQL-0, NWAV
		Anti-rotation ring	OGL-31
	TW Series	Metal button guar	d OLW-C
		Pushbutton clear boot	OC-31, OC-32
		Button cover	OCW-11
		Padlock cover	HW9Z-KL1

External Dimensions (mm)

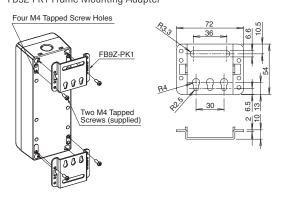


Internal Dimensions (mm)

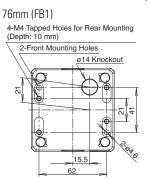


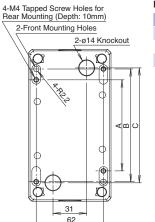
Mounting

FB9Z-PK1 Frame Mounting Adapter



External Back Dimensions (mm)





140 and 200mm (FB2/FB3)

Measurements (mm) FB3 144

Model	FB2	FB3
Α	84	144
В	104	164
С	106	166
3	. 30	. 30

Mounting Hole Dimensions

		FB2	FB3	FB2/FB3
Model	FB1	50mm Mounting Centers	36/50mm Mounting Centers	30mm Mounting Centers
Shape		3.2	\(\text{\tin}\text{\tint{\text{\tetx{\text{\text{\text{\text{\text{\text{\text{\text{\text{\text{\ti}\\\ \ti}}}}}}}}}}} \eximiniminiminiminiminiminiminiminiminimi	023 13